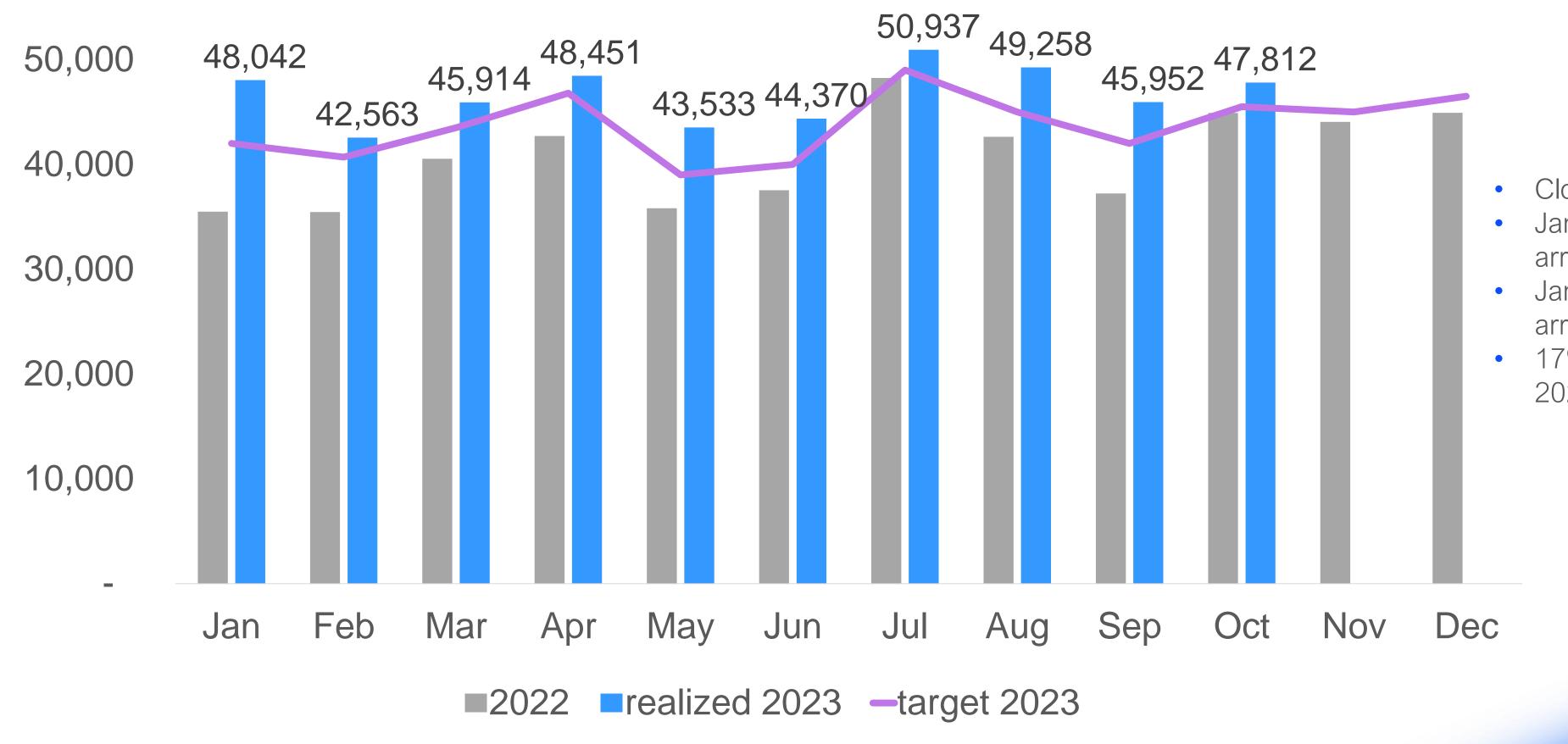
October 2023

Attachment for press release



2023 performance

60,000



- Close to reach half million stayover arrivals
- Jan through Oct 2023: 466,834 stayover arrivals
- Jan through Oct 2022: 400,577 stayover arrivals
- 17% growth compared to first 10 months of 2022



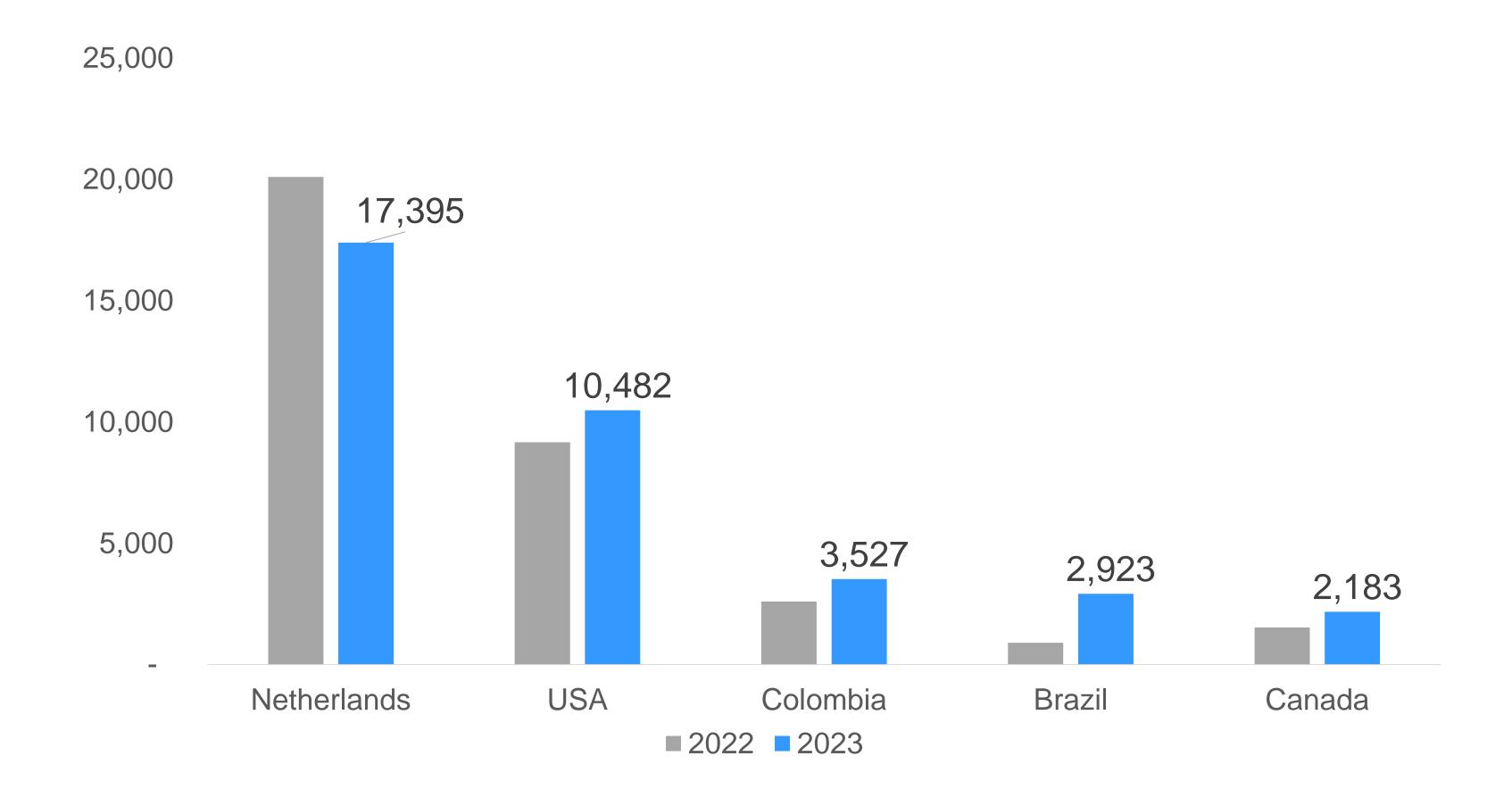
Stayover arrivals by region

Region	October 2023	% Total	October 2022	% Total	% Change
North America	12,665	26%	10,696	24%	18%
South America	9,686	20%	5,990	13%	62%
Caribbean	3,394	7%	3,076	7%	10%
Europe	20,940	44%	23,992	53%	-13%
Others	1,127	2%	1,161	3%	-3%
Total	47,812	100%	44,915	100%	6%

- Curação welcomed <u>47,812</u> stayover arrivals in October 2023, a <u>6% increase</u> compared to October 2022
- CTB reports an additional 2,897 stayover arrivals compared to October 2022



Top 5 countries in October

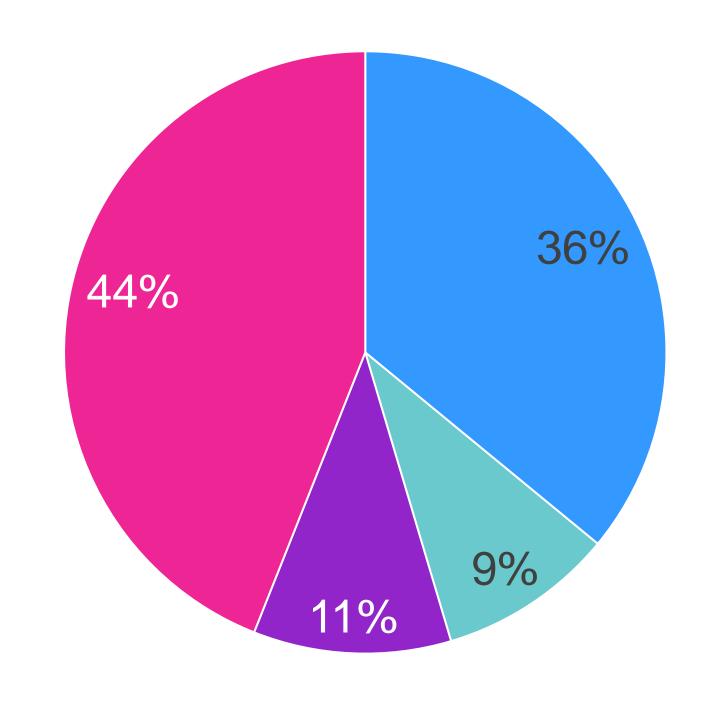


Data facts (Top 3 states per country):

- The Netherlands: South Holland, North Holland and North Brabant
- USA: New York, Florida and Pennsylvania
- Brazil: Sao Paulo, Minas Gerais and Rio de Janeiro
- Colombia: Cundinamarca, Antioquia and Valle del Cauca
- Canada: Ontario, Quebec and British Columbia



Accommodation choice and avg nights

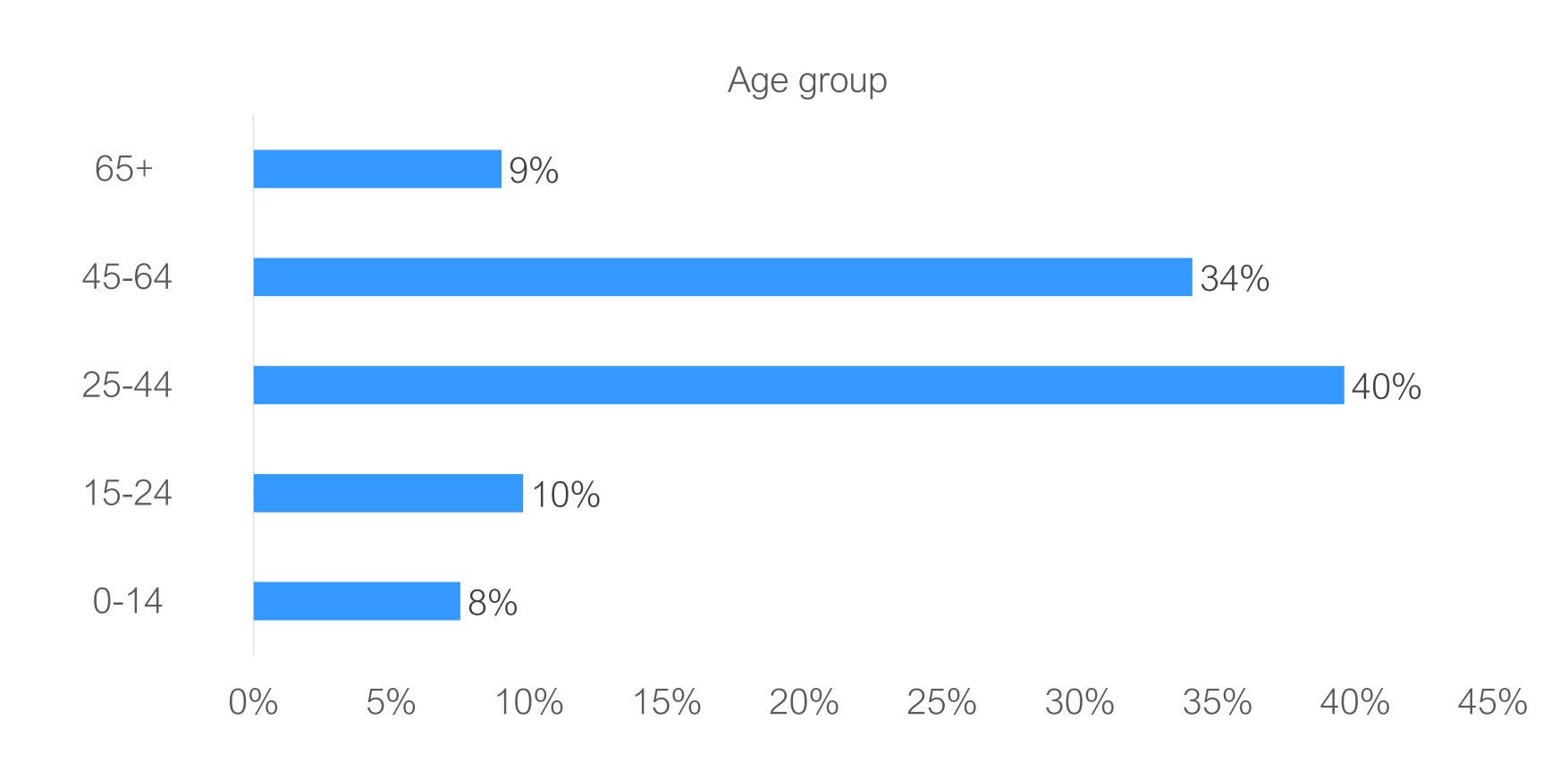


■ Large hotels ■ Small hotels ■ Bungalow resorts ■ Alternative accommodations

- A total of fifty six percent of all stayover arrivals stayed at resort hotels in October
- 44% of the visitors made the choice to stay at an alternative accommodation (apartments, villa's etc.)
- The average night spent in September was 7.9 nights



Demographics



- 52% of the visitors are female and 48% are male
- 40% are between 25 and 44 years old
- 34% are between 45 and 64 years old



THANK YOU!

